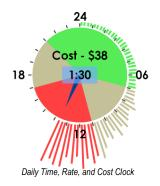
ENERGY INSIGHT PORTAL

Real Time Dashboards to help you monitor and manage energy and water costs



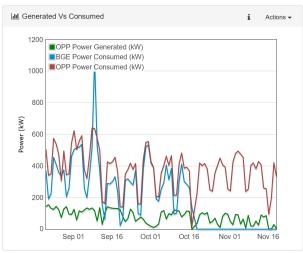


MANAGING THE VARIABLE COST OF POWER...

- Auto ingest your energy usage data and rate schedules from the Power Company.
- Mobile and Web access to actionable information for managing power costs.
 - Rate Clock: A real time clock showing power rates and usage
 - Cost Summaries: See cost and savings over time
 - Trend spotting: Compare daily rates to averages
 - Rate Insight: Show the year's rate tables so you can plan ahead
 - Performance tracking: Track your energy costs between different dates
 - Accessible via Web, Kiosk, and Mobile.

MOBILE APP

- Power and cost insights for the whole team.
- Rate Clock app and widget
- Daily and Total Cost and Usage
- Chimes/vibrates when the rates change.



Verifying Power Company data using your Solar and local meter data

SOLAR DATA INTEGRATION

- Auto ingest data from Solar Provider
- Calculate \$ value of solar energy using rate tables.
- Calculate the value of energy sold back to the grid.
- Compare consumed vs. generated energy.
- Track ROI and performance of your solar system.
- Track your Solar generation against weather conditions.

WATER INTEGRATION

- Ingest water data from local meters or other feeds.
- Monitor water cost and usage by day, month, year.
- Track savings goals.
- Track usage performance between points in time.

PRODUCT INTENSITY TRACKING


- Gallons of water per gallon of wine.
- kWh required to produce a gallon of wine.
- Data Interchange with External Systems.











ENERGY INSIGHT PORTAL



"Many wineries say that they experience a 30% or more reduction in water use just by paying closer attention."

- CSWA Sustainable Water Management Handbook for Small Winerie

